
Environmental Product DeclarationGuardian Glass Wet Coated Glass

Brazil Wet Coated Glass Products



Guardian Glass is dedicated to continually improving the science and process of its core competency, flat glass manufacturing.

Photo Credit: Alan Teixeira



Guardian Glass is committed to the efficient use of natural resources while operating in a way that protects the safety, health, and well-being of its employees, customers, the environment, and society.

As a manufacturing leader of high performance, energy-efficient glass products for commercial, residential, interior, transportation, solar, and specialty applications, Guardian Glass makes products that help improve people's lives. By allowing abundant natural light into homes, offices, and vehicles, glass products can help contribute to occupants' well-being and low-emissivity glass helps reduce energy consumption for heating and cooling.

By publishing this EPD, Guardian Glass intends to support architects and designers who strive to enhance the environmental profiles of the buildings they design through the products they specify. The goal is to provide them with the information needed to achieve credits in global green building rating systems.



Guardian Glass Wet Coated Glass Brazil Wet Coated Glass Products





The values stated in this environmental product declaration (EPD) are reported in accordance with ISO 14025 and ISO 21930:2017. EPDs rely on a Life Cycle Assessment (LCA) and associated Product Category Rules (PCR) to estimate various environmental impacts of products over their life cycle. Environmental impact data and other metrics reported in this EPD may differ from values reported elsewhere as there may be differences in reporting expectations, methodology, assumptions, and allocation methods. Exclusions: EPDs do not indicate that any environmental or social performance benchmarks are met, and there may be impacts that they do not encompass. LCAs do not typically address the site-specific environmental impacts of raw material extraction, nor are they meant to assess human health toxicity. EPDs can complement but cannot replace tools and certifications that are designed to address these other impacts and/or set performance thresholds – e.g. Type 1 certifications, health assessments and declarations, environmental impact assessments, etc. Accuracy of Results: EPDs regularly rely on estimations of impacts, thus the level of accuracy for any estimated effect may for differ between product lines and reported impacts. Comparability: EPDs are not comparative assertions and are either not comparable or have limited comparability when they cover different life cycle stages, are based on different product category rules or are missing relevant environmental impacts. EPDs from different programs may not be comparable (ISO 14025).

EPD PROGRAM AND PROGRAM OPERATOR	UL Solutions					
NAME, ADDRESS, LOGO, AND WEBSITE	2211 Newmarke	t Pkwy, Marietta, GA 30067 USA				
GENERAL PROGRAM INSTRUCTIONS AND VERSION NUMBER	UL Environment	: General Program Instructions v2.7. 2022.				
VERGION NOMBER	Guardian Glass					
MANUFACTURER NAME AND	Global Headqua					
HEADQUARTERS ADDRESS	2300 Harmon Ro					
DECLARATION NUMBER	Auburn Hills, MI					
DECLARATION NUMBER	4791213166.106					
DECLARED PRODUCT & FUNCTIONAL UNIT		Wet Coated Glass, Brazilian Products				
OF DECLARED UNIT	Functional Unit =	∍ 1 m² of 4mm Glass				
REFERENCE PCR AND VERSION NUMBER	ISO 21930: 2017	7; UL Part A v4.0; UL Part B : PCR for Processed Glass v1				
DESCRIPTION OF PRODUCT(S)	Brazilian Wet Co	pated Glass Products				
APPLICATION/USE		rated Glass Freducts				
PRODUCT RSL DESCRIPTION	N/A					
MARKETS OF APPLICABILITY		covering facilities in Brazil				
DATE OF ISSUE	March 1, 2024					
PERIOD OF VALIDITY	5 years					
EPD TYPE	Manufacturer/Pro	oduct Specific				
DATASET VARIABILITY	N/A					
EPD SCOPE	Cradle-to-Gate					
YEAR(S) OF REPORTED PRIMARY DATA	Calendar Year 2	021				
LCA SOFTWARE & VERSION NUMBER	LCA for Experts	(formerly GaBi) 10.6				
LCI DATABASE(S) & VERSION NUMBER	Sphera Manageo	d LCA Content (formerly GaBi) databases & USLCI v2.0				
LCIA METHODOLOGY & VERSION NUMBER	CML 4.1					
The sub-category PCR review was conducted by	/ :	UL Solutions - PCR Panel Review - epd@ul.com				
This declaration was independently verified in a	cordance with					
ISO 14025: 2006. The UL Environment: Product	: Category Rules					
for Building-Related Products and Services in B						
Cycle Assessment Calculation Rules and Report		Cooper McCollum				
v.3.2, December 2018, based on ISO 21930 ser	ves as the core	Colpee macraan				
PCR.	EXTERNAL					
	Cooper McCollum, UL Solutions					
This life cycle assessment was independently ve		Jones Soin				
accordance with ISO 14044 and the reference F) grand) gold				
		Thomas P. Gloria, Industrial Ecology Consultants				
Comparison of the environmental performance using ED	D information shall co	onsider all relevant information modules over the full life cycle, of the				

Comparison of the environmental performance using EPD information shall consider all relevant information modules over the full life cycle of the products within the building. It should be noted that different LCA software and background LCI datasets may lead to differences results for upstream or downstream of the life cycle stages declared. Comparison of the environmental performance of construction works and construction products using EPD information shall be based on the product's use and impacts at the construction works level. In general, EPDs may not be used for comparability purposes when not considered in a construction works context. Given this PCR ensures products meet the same functional requirements, comparability is permissible provided the information given for such comparison is transparent and the limitations of comparability explained.

(U_L)



Summary of Declaration and Global Warming Potential Results

This Environmental Product Declaration covers Brazilian wet coated glass products. The following product families and manufacturing facilities are included within this declaration.

Product Families/Categories Covered:

- Mirror Ultramirror™
- Mirror Evolution™
- Ambar Mirror

Manufacturing Facilities Covered:

• Tatui, Brazil

Global Warming Potential Cradle-to-Gate Impact Assessment Results:

The following table details the A1-A3 Global Warming Potential (GWP) results as found in Table 4 but scaled to each thickness available. The calculation by given thickness is from scaling factors found in Table 7 which are based on the weight per square meter of glass at each thickness. Global warming potential (CML impact assessment methodology) values are provided.

Table 1 - Global Warming Potential per Thickness of Wet Coated Glass

	Cradle to Gate (A1- A3)
Thickness	GWP (kg CO ₂ eq/m ²)
2 mm	5.39
3 mm	7.79
4 mm	10.2
5 mm	12.6
6 mm	15.0
8 mm	19.8



Figure 1 - Wet Coated Glass at CASACOR São Paulo

Photo Credit: Adriana Noya



Guardian Glass Wet Coated Glass
Brazil Wet Coated Glass Products





General Information

Description of Company / Organization

Guardian Glass is one of the largest flat glass producers and innovators in the world. We've been working with glass since 1932 and manufacturing float glass since 1970, and yet the limitless potential of this amazing material still fascinates and inspires us every day. We are committed to advancing glass technology and exploring every application possible. Not only to enhance our customers' well-being with light and space, but to help conserve energy, regulate temperatures, protect privacy, preserve history and help us See What's PossibleTM.

Through pioneering research, the dedication of our people and a firm belief in close collaboration with our partners and customers, we find new ways to build, design and inspire with glass. We continue to build our expertise on each and every project, whether that's an iconic, energy-efficient building or a new glass coating that will help solve the challenges of today and beyond.

Every day, we work to create more value, using fewer resources than the day before. We constantly challenge ourselves to identify opportunities to build upon the benefits of glass. We expertly combine glass types to maximize energy savings and bring light and an unrivalled aesthetic to people's lives. We're committed to the efficient use of natural resources while operating in a way that protects the safety, health and well-being of our employees, customers, the environment and society.

For more information visit our website at www.guardianglass.com

Product Description

This EPD is valid for the following Guardian Glass products:

- Mirror Ultramirror™
- Mirror Evolution™
- Ambar Mirror

Manufacturer-Specific EPD

This product-specific EPD was developed based on the Guardian Glass Americas Cradle-to-Grave Processed Glass Life Cycle Assessment. The EPD accounts for raw material extraction and processing, transport, and product manufacturing. Manufacturing data were gathered directly from company personnel. When updated company-specific data were not available the ratio of production units, within the calendar year 2021, was used as a proxy. For any product group EPDs, an impact assessment was completed for each product and the highest impacts were reported as conservative representations of the product group. Product grouping was considered appropriate if the individual product impacts differed by no more than ±10% in any impact category.

Application

Wet coated glass products are used in a variety of applications including commercial, residential, interior, transportation, and specialty applications. Guardian Glass typically supplies float glass and coated glass products to either its fabricator customers or its own fabrication facilities who further process that glass into the final product by cutting, heat-treating, laminating, insulating, or otherwise fabricating the glass into the desired size and makeup for use in the intended application. The glass makeup is typically specified by architects, glazing contractors, window manufacturers, and other design professionals.

Material Composition

Flat glass is typically manufactured from virgin, non-renewable raw materials such as silica sand, soda ash, dolomite, limestone, and cullet (internal cullet is comprised of the afore-mentioned raw materials). It can also contain recycled cullet. The crystalline raw materials chemically and structurally transform into amorphous glass through a fusion (melting) process, thereby producing a product which is >99.9% glass oxide. Guardian tinted and patterned glass are similar in composition to clear float glass but may include slight variations of trace elements to achieve required optical



Guardian Glass Wet Coated Glass Brazil Wet Coated Glass Products





properties.

The flat glass product is then processed by sputter coating, wet coating, laminating and / or heat treating, depending on application needs. These processed glass products are similar in composition to uncoated / unprocessed flat but include slight additions of trace elements to achieve required optical properties.

Guardian Glass typically produces the flat glass that is used for the wet coated processed glass; while plant-specific flat glass life cycle data was leveraged for this declaration, more details on the flat glass life cycle assessment can be found in the Guardian Glass Brazil (Unprocessed) Flat Glass Environmental Product Declaration published via UL Environment (Declaration Number 4791213166.102.1) to the *Product Category Rules for Environmental Product Declarations: National Glass Association (NGA) PCR for Flat Glass: UN CPC 3711. v2 standard* (NSF International, Issued September 2020).

Technical Data

Technical data on Guardian Glass products is available on at www.guardianglass.com.

Placing on the Market / Application Rules

The standard that can be applied for Guardian wet coated glass products:

- ABNT NBR NM 294:2004 Float Glass
- ABNT NBR 15198:2005 Silver Mirrors Fabrication and Installation
- ABNT NBR 14696:2005 Silver Mirrors Requirements and Test Methods
- ABNT NBR 7199:2016 Design, Execution and Application of Glass in Civil Construction

Properties of Declared Product as Shipped

Product Sizes: While products are primarily cut to customers' specified dimensions, common dimensions of flat glass include:

- 2200 x 3210mm
- 2400 x 3210mm
- 2600 x 3210mm
- 3210 x 6000mm

While thickness of glass also varies based on customer needs, some standard thicknesses for flat glass include:

• 2 mm

• 4 mm

• 8 mm

3 mm

6 mm

Please contact a local sales representative for available sizes in your area.

Declaration Type: Business-to-Business

Geographic Scope: This declaration is valid for wet coated products produced in Brazil from Guardian Glass.

Additional Notes: This analysis represents the performance of a production-weighted average of Guardian glass products, based on 2021 production volumes.



Methodological Framework

Functional Unit

The declaration refers to the functional unit of 1 square meter of unprocessed flat glass as specified in the PCR.

Table 2 - Declared Unit Description

Name	Value	Unit
Declared Unit	1	m ²
Mass Covered by Declared Unit	100	kg
Thickness	4	mm

System Boundary

This is a cradle-to-grave environmental product declaration. The following life cycle phases were considered:

Table 3 - Description of the System Boundary

I																			
	Р	roduc	ct	Consti Instal			Use End-			of-Life	k		nefits of and the s bounda	system					
	Raw Material Extraction and Processing	Transport	Manufacturing	Transport	Construction/ Installation	esn	Maintenance	Repair	Replacement	Refurbishment	Operational Energy Use	Operational Water Use	De-Construction/ Demolition	Transport	Waste Processing	Disposal	Reuse	Recovery	Recycling
ſ	A1	A2	A3	A4	A5	B1	B2	B3	B4	B5	B6	B7	C1	C2	C3	C4	D	D	D
Ī	Х	Χ	Χ	MND	MND	MND	MND	MND	MND	MND	MND	MND	MND	MND	MND	MND	MND	MND	MND

Description of the System Boundary Stages Corresponding to the PCR

Allocation

Where manufacturing inputs, such as electricity use, were not sub-metered, allocation was determined on a per metric tonne basis for primary data for float glass production. For the processing of the glass (that is, the wet coating process), allocation per area was conducted as coating is contingent on the surface area being treated. For secondary data, the cut-off methodology was used.

Cut-off Criteria

Processes whose total contribution to the final result, with respect to their mass and in relation to all considered impact categories, is less than 1% can be neglected. The sum of the neglected processes may not exceed 5% by mass of the considered impact categories. For that a documented assumption is admissible.

For Hazardous Substances the following requirements apply:

- The Life Cycle Inventory (LCI) of hazardous substances will be included, if the inventory is available.
- If the LCI for a hazardous substance is not available, the substance will appear as an input in the LCI of the product, if its mass represents more than 0.1% of the product composition.
- If the LCI of a hazardous substance is approximated by modeling another substance, documentation will be provided.



⁽X = Included; MND = Module Not Declared)

^{*}This includes provision of all materials, products and energy, packaging processing and its transport, as well as waste processing up to the end-of waste state or disposal of final residues.

Guardian Glass Wet Coated Glass Brazil Wet Coated Glass Products





This EPD is in compliance with the cut-off criteria. No processes were neglected or excluded. Capital items for the production processes (machine, buildings, etc.) were not taken into consideration.

Data Sources

Primary data were collected for every process in the product system under the control of Guardian Glass. Secondary data from the LCA for Experts Managed LCA Content (formerly GaBi) database & USLCI v2.0 databases were utilized. These data were evaluated and have temporal, geographic, and technical coverage appropriate to the scope of the glass product category.

Data Quality

The data sources used are complete and representative of Brazil in terms of the geographic and technological coverage and are a recent vintage (i.e., less than ten years old). The data used for primary data are based on direct information sources of the manufacturer. Secondary data sets were used for raw materials extraction and processing, end of life, transportation, and energy production flows. Wherever secondary data is used, the study adopts critically reviewed data for consistency, precision, and reproducibility to limit uncertainty.

Comparability and Benchmarking

A comparison or an evaluation of EPD data is only possible if all data sets to be compared were created according to ISO 21930 and the building context, respectively the product-specific characteristics of performance, are taken into account. Environmental declarations from different programs may not be comparable. Full conformance with the ISO 21930 allows EPD comparability only when all stages of the product's life cycle have been considered. However, variations and deviations are possible.

Estimates and Assumptions

Due to limitations in data availability, assumptions were made in allocating important manufacturing inputs and outputs including process materials, natural gas, and facility emissions. The allocation approaches taken may therefore overestimate the environmental burden for glass production.

Additionally, the "average" glass pane used in modeling is a calculated average and does not represent a specific product manufactured by Guardian Glass.

Units

The LCA results within this EPD are reported in the International System (SI) units.

Background data

For life cycle modeling of the considered products, the LCA for Experts for Life Cycle Engineering, developed by Sphera, is used. The LCA for Experts-database contains consistent and documented datasets which are documented in the online LCA for Experts Managed LCA Content documentation. To ensure comparability of results in the LCA, the basic data of the LCA for Experts database were used for energy, transportation and auxiliary materials.

Product System

Manufacturing

Flat glass production involves heating the raw materials to a liquid state and then floating the subsequent ribbon of glass atop a bath of molten tin. Once the ribbon has sufficiently cooled, it is transferred onto rollers and annealed to



limit residual stresses, its edges are trimmed and the ribbon is cut to the desired sizes. The finished flat glass products are stored for additional processing (e.g., heat- treating or coating) or directly packaged and shipped to customers or Guardian's other sites for further processing.

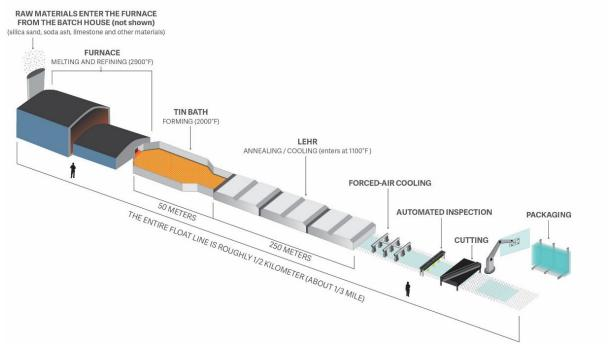


Figure 2 - Flat Glass Manufacturing Process

After the flat glass is produced, wet coated glass undergoes cleaning, a series of coating applications, and then inspection and packaging. The products are then shipped directly to customers.

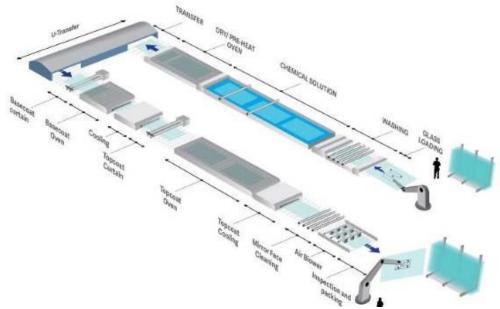


Figure 3 - Manufacturing Process of Wet Coated Glass

Guardian Glass Wet Coated Glass Brazil Wet Coated Glass Products





Packaging

The final product is usually shipped via steel racks (typically for larger sizes) or wood crates (typically for smaller sizes). These racks are reused many times both in the manufacturing plant and shipped to the customer and returned to Guardian Glass plants. The wood crates are typically single-use and end-of-life management is usually determined by the customer; depending on the region, there are secondary markets available and it could be sold for reuse or the product could be recycled or otherwise disposed of.

Glass packaging may also be comprised of corrugated cardboard (b-board) spacers and/or polystyrene foam separators as well as steel banding; while cardboard and steel are typically considered recyclable is many municipalities, these materials are assumed to be disposed per general waste disposal statistics including recycling, landfilling, and incinerating.

Product Installation

Guardian Glass products should be processed and installed according to best industry standards and according to all applicable building codes in the given jurisdiction. Guardian Glass typically supplies float glass and coated glass to fabricator customers who further process that glass into the final product by cutting, heat-treating, laminating, insulating or otherwise fabricating the glass into the desired size and makeup for use in the intended application.

Product Disposal

At the end of life, flat glass is typically landfilled or reclaimed and recycled. Glass has the possibility to be recovered from the final assembly and recycled into new glass products as secondary cullet.

Wet Coated Glass Results per Square Meter Over the Building Lifetime of 75 Years

Results below show the life cycle impact assessment results throughout the product per CML Baseline 2001- April 2013 methodology (rest of world life cycle impact assessment methodology).

Table 4 - Rest of World (CML) Life Cycle Impact Assessment Results per Square Meter of Wet Coated Glass

Rest of	Rest of World: CML Impact Assessment							
Parame	eter Name	Unit	Flat Glass	A1*	A2	А3	Total	
GWP	Global warming potential	kg CO ₂ -Eq.	9.63E+00	9.63E+00	1.13E-04	5.48E-01	1.02E+01	
ODP	Depletion potential of the stratospheric ozone layer	kg CFC-11 Eq.	5.76E-10	5.76E-10	4.27E-15	6.50E-12	5.83E-10	
AP Air	Acidification potential for air emissions	kg SO ₂ -Eq.	5.75E-02	5.75E-02	5.58E-07	5.45E-03	6.30E-02	
EP	Eutrophication potential	kg PO4-Eq.	1.48E-03	1.48E-03	9.94E-08	8.34E-04	2.31E-03	
POCP	Photochemical ozone creation potential	kg C ₂ H ₄ -Eq.	2.44E-03	2.44E-03	6.52E-08	1.26E-03	3.70E-03	
ADPE	Abiotic depletion (elements) 1	kg Sb Eq.	3.43E-05	3.43E-05	4.70E-14	3.87E-07	3.47E-05	
ADPF	Abiotic depletion (fossil)	MJ	1.22E+02	1.22E+02	1.44E-03	5.80E+00	1.28E+02	

^{*} A1 is the sum of the flat glass cradle to gate impacts plus the raw materials processing of additional processing materials. As the wet coated materials applied to the product are many magnitudes lower than the flat glass, due to rounding the values of the processing materials are negligible or cut-off.



¹ Disclaimer: The results of this environmental impact indicator shall be used with care as the uncertainties on these results are high or as there is limited experience with the indicator.

Guardian Glass Wet Coated Glass Brazil Wet Coated Glass Products





(U)



Results below contain the resource use throughout the life cycle of the product.

Table 5 - Resource Use per Square Meter of Wet Coated Glass

	Resource Use						
Paramete	er	Unit	Flat Glass	A1	A2	А3	Total
PERE	Renewable primary energy as energy carrier	MJ	1.51E+01	1.51E+01	0.00E+00	7.16E-03	1.51E+01
PERM	Renewable primary energy resources as material utilization	MJ	0.00E+00	0.00E+00	0.00E+00	0.00E+00	0.00E+00
PERT	Total renewable primary energy resources	MJ	1.51E+01	1.51E+01	0.00E+00	7.16E-03	1.51E+01
PENRE	Nonrenewable primary energy as energy carrier	MJ	1.15E+02	1.15E+02	1.45E-03	1.53E+01	1.30E+02
PENRM	Nonrenewable primary energy as material utilization	MJ	0.00E+00	0.00E+00	0.00E+00	0.00E+00	0.00E+00
PENRT	Total nonrenewable primary energy resources	MJ	1.15E+02	1.15E+02	1.45E-03	1.53E+01	1.30E+02
SM	Use of secondary material	kg	0.00E+00	0.00E+00	0.00E+00	0.00E+00	0.00E+00
RSF	Use of renewable secondary fuels	MJ	0.00E+00	0.00E+00	0.00E+00	0.00E+00	0.00E+00
NRSF	Use of nonrenewable secondary fuels	MJ	0.00E+00	0.00E+00	0.00E+00	0.00E+00	0.00E+00
RE	Energy recovered from disposed waste	MJ	0.00E+00	0.00E+00	0.00E+00	0.00E+00	0.00E+00
FW	Use of net fresh water	m ³	6.17E-02	6.17E-02	1.32E-10	6.52E-04	6.24E-02

Results below contain the output flows and wastes throughout the life cycle of the product.

Table 6 - Waste and Outflows per Square Meter of Wet Coated Glass

	Wastes and Outflows					
Parameter	Unit	Flat Glass	A1	A2	А3	Total
Incineration with energy recovery	kg	0.00E+00	0.00E+00	0.00E+00	0.00E+00	0.00E+00
Incineration without energy recovery	kg	0.00E+00	0.00E+00	0.00E+00	0.00E+00	0.00E+00
Landfill (non-hazardous solid waste)	kg	1.89E-01	1.89E-01	0.00E+00	1.56E-04	1.89E-01
Hazardous waste	kg	6.52E-09	6.52E-09	0.00E+00	6.07E-06	6.07E-06
Recycling (landfill avoidance)	kg	0.00E+00	0.00E+00	0.00E+00	5.00E-01	5.00E-01
High-level radioactive waste	kg	0.00E+00	0.00E+00	0.00E+00	0.00E+00	0.00E+00
Intermediate- and low-level radioactive waste	kg	8.62E-04	8.62E-04	0.00E+00	1.18E-06	8.63E-04
Components for re-use	kg	0.00E+00	0.00E+00	0.00E+00	0.00E+00	0.00E+00
Materials for energy recovery	kg	0.00E+00	0.00E+00	0.00E+00	0.00E+00	0.00E+00
Recovered energy exported from system	MJ	0.00E+00	0.00E+00	0.00E+00	0.00E+00	0.00E+00
Biogenic carbon content in product	kg CO ₂	0.00E+00	0.00E+00	0.00E+00	0.00E+00	0.00E+00
Biogenic carbon content in packaging	kg CO ₂	0.00E+00	0.00E+00	0.00E+00	0.00E+00	0.00E+00
Calcination Carbon Emissions	kg CO ₂	2.20E-01	2.20E-01	0.00E+00	0.00E+00	2.20E-01
Carbonation Carbon Removals	kg CO ₂	0.00E+00	0.00E+00	0.00E+00	0.00E+00	0.00E+00
Carbon Emissions from Combustion of Waste from Non-Renewable Sources used in Production Process	kg CO ₂	0.00E+00	0.00E+00	0.00E+00	0.00E+00	0.00E+00





LCA Interpretation

The production of flat glass (reported separately) dominates the impacts across all impact categories. Specifically, the production of glass dominates the impacts across all impact categories for both the initial product and the replacements with the exception of ozone depletion. This is due to the electricity and natural gas required to make the flat glass. Raw materials used in the flat glass drive the impacts in the ozone depletion category.

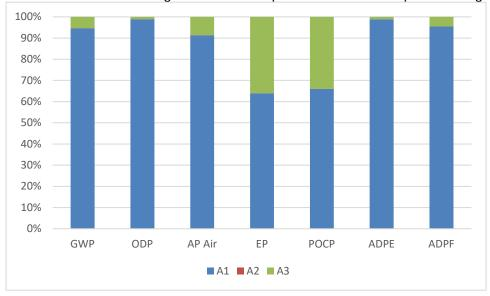


Figure 4 - Relative Contributions of Cradle to Gate Life Cycle Stages for Wet Coated Glass

Glass can come in a variety of different sizes, but its impacts can be scaled to different glass thicknesses. For this EPD, results are reported with flat glass impacts reported separately in addition to the cradle to gate total for 4mm glass. To convert to other given thickness, please see the scaling factor below for different sizes. Multiply the flat glass results in Tables 4 through 6 by the scaling factors below using Equation 1 and then add the processing impacts (which are the total A1-A3 impacts found in the final column in each table minus the listed flat glass impacts).

Equation 1. A1-A3 Scaling Results to an Area at an Assumed Thickness

Impact Assessment Result per m²

- = Scaling Factor at Desired Thickness (Table 7) x Flat Glass Impacts (Tables 4 through 6)
- + Coating Process Impacts (Total Impacts minus Flat Glass Impacts)

Table 7 - Scaling Factors Used to Multiply the Results to Various Thicknesses

Thickness	Scaling Factor
2 mm	0.50
3 mm	0.75
4 mm	1.00
5 mm	1.25
6 mm	1.50
8mm	2.00

Environment 12



Guardian Glass Wet Coated Glass Brazil Wet Coated Glass Products





Additional Environmental Information

Environmental and Health During Manufacturing

At Guardian Glass, our vision is to help people improve their lives by providing the products and services they value more highly than their alternatives. We do this responsibly, while consuming fewer resources; seeking mutually beneficial outcomes with customers, employees, suppliers, communities, and other key constituencies.

Our stewardship framework flows directly from this vision, describing our commitment and priorities around Environmental, Social and Governance (ESG) topics. Stewardship broadly encompasses the responsible management of our actions and the resources entrusted to our care in a manner that respects the rights of others.

Guardian has invested in socially responsible policies and practices to help our businesses embed stewardship into the company culture and business decisions. Through responsible practices in the areas of environmental management and health and safety, Guardian's goal is to reduce potential environmental impacts to the communities in which it operates and create an exceptional workplace for its employees.

The safety and well-being of our employees and communities is our first priority. We build capability through our employees and resilience in our systems to prevent serious outcomes when the unexpected happens. We promote a principle-based, bottom-up approach to safety, involving front-line employees and supervisors in the identification of hazards and implementation of solutions all around the world. Each person is expected to raise concerns and share ideas about opportunities for improvement. Each manufacturing site has completed a risk evaluation that identified priorities with a focus on critical hazards. Action plans are developed, and knowledge networks are leveraged across the organization to better manage risk in those areas.

We pride ourselves on being solution providers, especially in the context of environmental stewardship, which involves considering each stage of the life cycle – from the sourcing of raw materials for each product, through to its production, application and end-of-life. Our approach to environmental stewardship is twofold – we strive to discover new and innovative technologies that improve both the environmental performance and effectiveness of our manufacturing processes and of our products.

We're committed to improving the energy efficiency of our manufacturing processes and reducing our use of resources. One way to achieve these is to maximize the amount of glass cullet (broken or old glass) used. Wider use of cullet in the glass manufacturing process helps to reduce consumption of virgin raw materials, save energy and reduce emissions. In line with our environmental stewardship priorities, Guardian Glass has started various initiatives aiming to use more cullet in glass manufacturing instead of virgin raw materials. The ratio of cullet in batch and glass can vary from site to site and over time, depending on cullet availability.

Extraordinary Effects

There are no known negative effects from the use of this product during fire, water, or mechanical destruction.

Delayed Emissions

Global warming potential is calculated using the CML 4.1 impact assessment methodologies. Delayed emissions are not considered.

Environmental Activities and Certifications

In an effort to provide greater support to the architects and designers who strive to meet increasingly stringent regulations, codes and standards and achieve ratings within various "green" building rating systems such as LEED and BREEAM, Guardian Glass provides product and regionally specific documents and certifications to communicate transparent information about the life-cycle environmental impact of many of our products. More information on Guardian Glass's product certifications and declarations is available at www.guardianglass.com.

Environment 13







Contact Information

Study Commissioner and Further Information



Guardian Glass Global Headquarters 2300 Harmon Road Auburn Hills, MI 48306 +1 (248) 340-1800 info@guardianglass.com www.guardianglass.com

LCA Practitioner



Sustainable Solutions Corporation 155 Railroad Plaza, Suite 203 Royersford, PA 19468 USA (+1) 610 569-1047 info@sustainablesolutionscorporation.com www.sustainablesolutionscorporation.com

References

Method

Characterization Method

	PCR Part A	UL Environment: Product Category Rules for Building-Related Products and Services in Brazil, Part A: Life Cycle Assessment Calculation Rules and Report Requirements, v.4.0, March 2022
	PCR Part B	UL Environment. Product Category Rules for Part B: Processed Glass EPD Requirements. v1.0. Issued August 2016, extended to March 31, 2024.
	LCA for Experts	Sphera. LCA for Experts Life Cycle Assessment version 10.6 (software).
•	ISO 14025	ISO 14025:2011-10, Environmental labels and declarations — Type III environmental declarations — Principles and procedures.
	ISO 14040	ISO 14040:2009-11, Environmental management — Life cycle assessment — Principles and framework.
	ISO 14044	ISO 14044:2006-10, Environmental management — Life cycle assessment — Requirements and guidelines.
	ISO 21930	ISO 21930: 2017 – Sustainability in buildings and civil engineering works — Core rules for environmental product declarations of construction products and services
	ULE 2020	UL Environment, General Program Instructions, v2.7, 2022.
	Characterization Method	IPPC. 2014. Climate Change 2013. The Physical Science Basis. Cambridge University Press. (http://www.ipcc.ch/report/ar5/wg1/).
٠	Characterization Method	Hauschild M.Z., & Wenzel H. Environmental Assessment of Products. Springer, US, Vol. 2, 1998.
•	Characterization Method	Heijungs R., Guinée J.B., Huppes G., Lankreijer R.M., Udo de Haes H.A., Wegener Sleeswijk A. Environmental Life Cycle Assessment of Products: Guide and Backgrounds. CML. Leiden University, Leiden, 1992.
	Characterization Method	Jenkin M.E., & Hayman G.D. Photochemical ozone creation potentials for oxygenated volatile organic compounds: sensitivity to variations in kinetic and mechanistic parameters. Atmospheric Environment. 1999, 33
	Characterization	(8) pp. 1275-1293. WMO. 1999. Scientific Assessment of Ozone Depletion: 1998, World Meteorological Organization Global

Ozone Research and Monitoring Project - Report No. 44, WMO, Geneva.

Sources using Environmental Chambers- version 1.2, January 2017.

Standard Method for the Testing and Evaluation of Volatile Organic Chemical Emissions from Indoor

Environment 14

